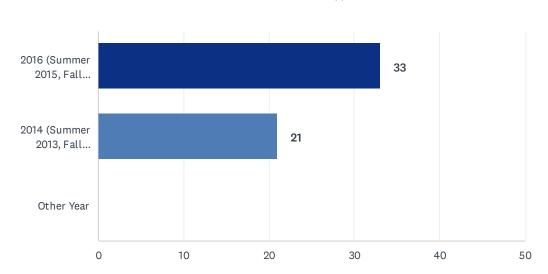


2019 RSPH Alumni Survey Report



Q1 What year did you graduate from the RSPH?

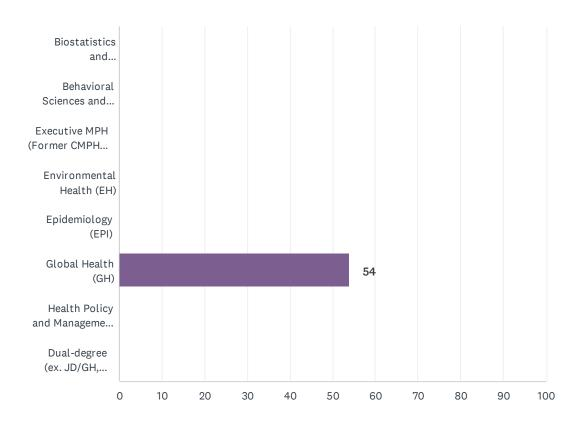
Answered: 54 Skipped: 0



ANSWER CHOICES	RESPONSES	
2016 (Summer 2015, Fall 2015, & Spring 2016)	61.11%	33
2014 (Summer 2013, Fall 2013, & Spring 2014)	38.89%	21
Other Year	0.00%	0
TOTAL		54

Q2 RSPH Department:

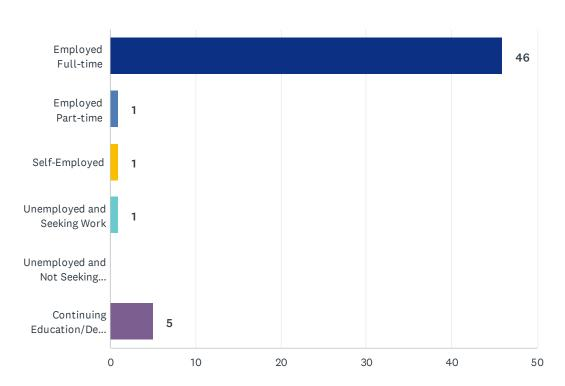
Answered: 54 Skipped: 0



ANSWER CHOICES	RESPONSES	
Biostatistics and Bioinformatics (BIOS)	0.00%	0
Behavioral Sciences and Health Education (BSHE)	0.00%	0
Executive MPH (Former CMPH Program)	0.00%	0
Environmental Health (EH)	0.00%	0
Epidemiology (EPI)	0.00%	0
Global Health (GH)	100.00%	54
Health Policy and Management (HPM)	0.00%	0
Dual-degree (ex. JD/GH, MD/BSHE, etc.)	0.00%	0
TOTAL		54

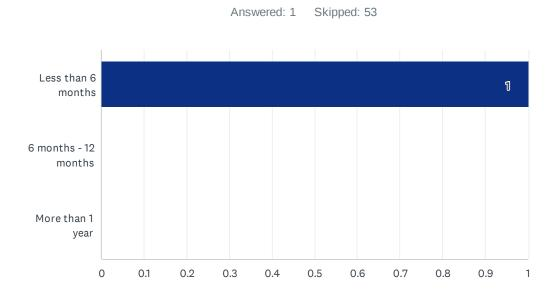
Q4 What is your current employment status?

Answered: 54 Skipped: 0



ANSWER CHOICES	RESPONSES	
Employed Full-time	85.19%	46
Employed Part-time	1.85%	1
Self-Employed	1.85%	1
Unemployed and Seeking Work	1.85%	1
Unemployed and Not Seeking Work	0.00%	0
Continuing Education/Degree Seeking	9.26%	5
TOTAL		54

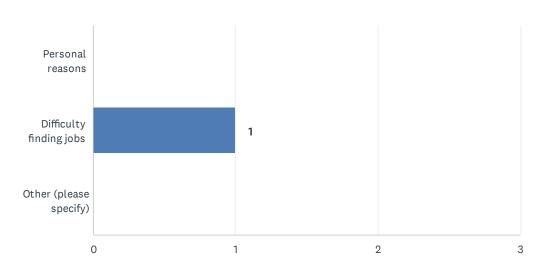
Q5 How long have you been unemployed? (Reminder: All RSPH alumni have a lifetime membership with the Office of Career Development. To schedule a one-on-one appointment, please email rsphcareerdev@emory.edu)



ANSWER CHOICES	RESPONSES	
Less than 6 months	100.00%	1
6 months - 12 months	0.00%	0
More than 1 year	0.00%	0
TOTAL		1

Q6 What is the primary reason for your unemployment?

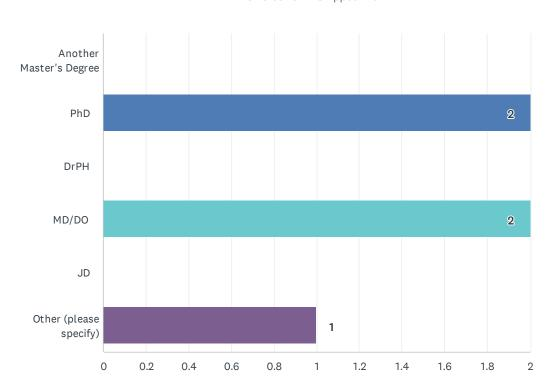
Answered: 1 Skipped: 53



ANSWER CHOICES	RESPONSES	
Personal reasons	0.00%	0
Difficulty finding jobs	100.00%	1
Other (please specify)	0.00%	0
TOTAL		1

Q9 What degree are you seeking?

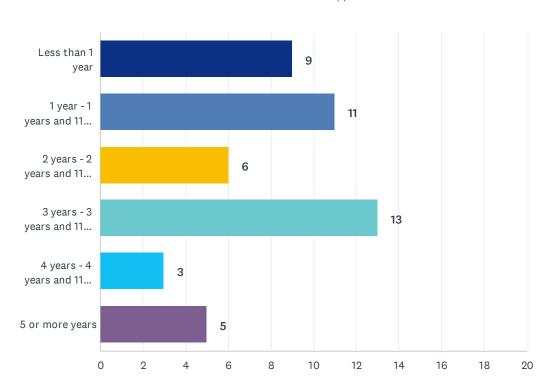
Answered: 5 Skipped: 49



ANSWER CHOICES	RESPONSES	
Another Master's Degree	0.00%	0
PhD	40.00%	2
DrPH	0.00%	0
MD/DO	40.00%	2
JD	0.00%	0
Other (please specify)	20.00%	1
TOTAL		5

Q12 How long have you been employed at your current job?

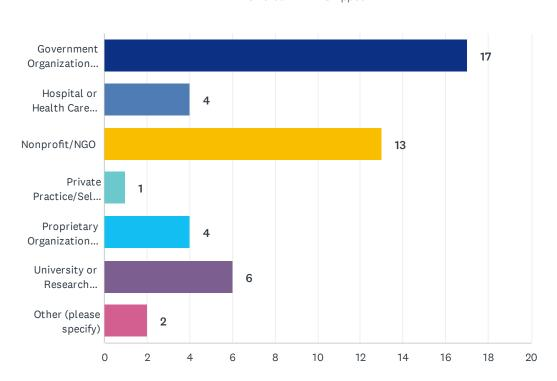




ANSWER CHOICES	RESPONSES	
Less than 1 year	19.15%	9
1 year - 1 years and 11 months	23.40%	11
2 years - 2 years and 11 months	12.77%	6
3 years - 3 years and 11 months	27.66%	13
4 years - 4 years and 11 months	6.38%	3
5 or more years	10.64%	5
Total Respondents: 47		

Q13 Which one of the following best describes your employment sector?

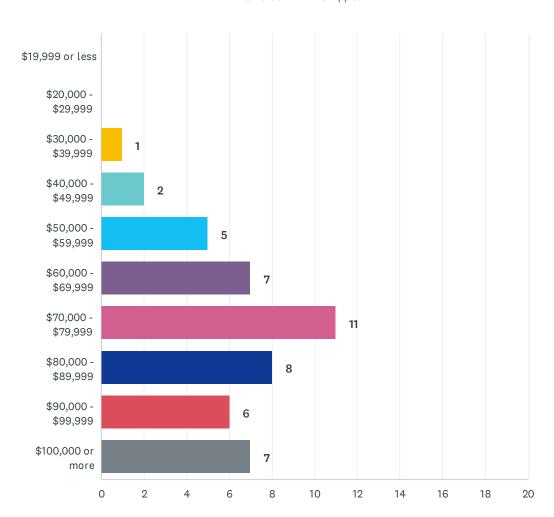
Answered: 47 Skipped: 7



ANSWER CHOICES	RESPONSE	≣S
Government Organization (Federal, State, Local)	36.17%	17
Hospital or Health Care Facility	8.51%	4
Nonprofit/NGO	27.66%	13
Private Practice/Self-Employed	2.13%	1
Proprietary Organizations (Industry, Pharmaceutical company, Consulting, Other For-Profit Org)	8.51%	4
University or Research Institution (e.g. Emory University)	12.77%	6
Other (please specify)	4.26%	2
TOTAL		47

Q14 Annual Salary Range:

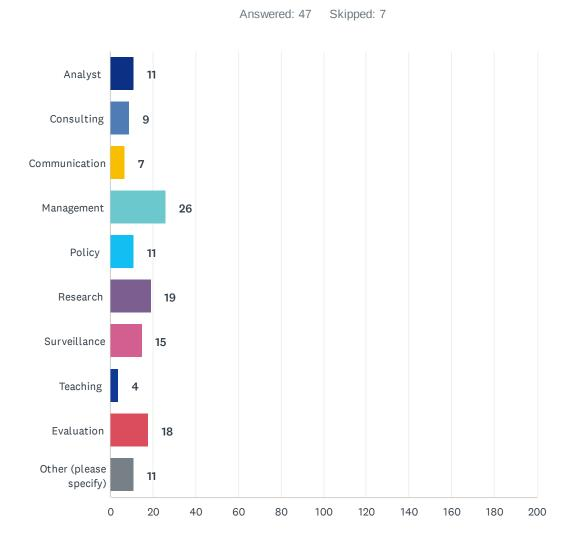
Answered: 47 Skipped: 7



RSPH 3 & 5 Year Post-Grad Alumni Survey (2019)

ANSWER CHOICES	RESPONSES	
\$19,999 or less	0.00%	0
\$20,000 - \$29,999	0.00%	0
\$30,000 - \$39,999	2.13%	1
\$40,000 - \$49,999	4.26%	2
\$50,000 - \$59,999	10.64%	5
\$60,000 - \$69,999	14.89%	7
\$70,000 - \$79,999	23.40%	11
\$80,000 - \$89,999	17.02%	8
\$90,000 - \$99,999	12.77%	6
\$100,000 or more	14.89%	7
TOTAL		47

Q15 Which category best describes your job duties? (Check all that apply)

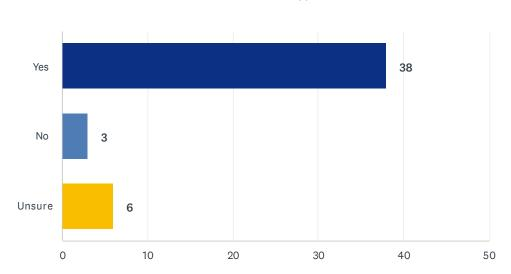


RSPH 3 & 5 Year Post-Grad Alumni Survey (2019)

ANSWER CHOICES	RESPONSES	
Analyst	23.40%	11
Consulting	19.15%	9
Communication	14.89%	7
Management	55.32%	26
Policy	23.40%	11
Research	40.43%	19
Surveillance	31.91%	15
Teaching	8.51%	4
Evaluation	38.30%	18
Other (please specify)	23.40%	11
Total Respondents: 47		

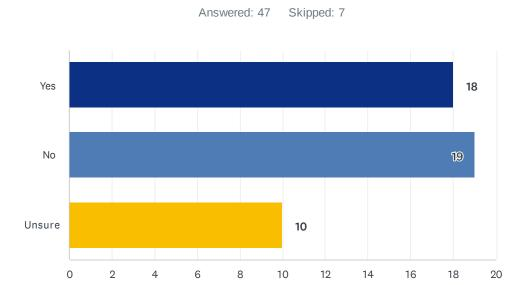
Q17 Does your current employer hire doctoral trained employees?

Answered: 47 Skipped: 7



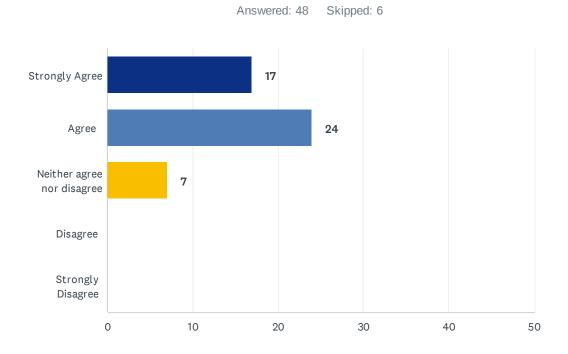
ANSWER CHOICES	RESPONSES	
Yes	80.85%	38
No	6.38%	3
Unsure	12.77%	6
TOTAL		47

Q18 Does your current employer hire Rollins students (i.e. part-time, REAL, internships, applied practice experience (previously called practicum) positions)?



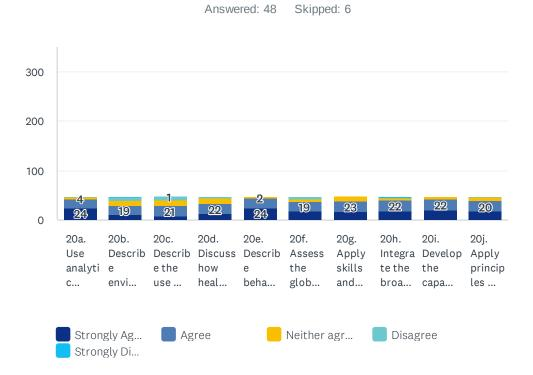
ANSWER CHOICES	RESPONSES	
Yes	38.30%	18
No	40.43%	19
Unsure	21.28%	10
TOTAL		47

Q19 The course work (including practicum, thesis and/or capstone) at RSPH provided me with the basic competencies and skills required for working in public health/current field.



ANSWER CHOICES	RESPONSES	
Strongly Agree	35.42%	17
Agree	50.00%	24
Neither agree nor disagree	14.58%	7
Disagree	0.00%	0
Strongly Disagree	0.00%	0
TOTAL		48

Q20 I have attained and had the ability to apply the following 10 competencies post-graduation in a past/current job:



RSPH 3 & 5 Year Post-Grad Alumni Survey (2019)

	STRONGLY AGREE	AGREE	NEITHER AGREE NOR DISAGREE	DISAGREE	STRONGLY DISAGREE	TOTAL	WEIGHTED AVERAGE
20a. Use analytic reasoning and quantitative methods to address questions in public health and population-based research	50.00% 24	37.50% 18	8.33% 4	4.17%	0.00%	48	4.33
20b. Describe environmental conditions, including biological, physical and chemical factors that affect the health of individuals, communities and populations	22.92% 11	39.58% 19	18.75% 9	14.58% 7	4.17%	48	3.63
20c. Describe the use of epidemiology methods to study the etiology and control of disease and injury in populations	16.67% 8	43.75% 21	25.00% 12	12.50% 6	2.08%	48	3.60
20d. Discuss how health policy and finance affect the delivery, quality, access and costs of health care for individuals, communities and populations	25.00% 12	45.83% 22	20.83%	6.25%	2.08%	48	3.85
20e. Describe behavioral, social and cultural factors that contribute to the health and well-being of individuals, communities and populations	50.00% 24	43.75% 21	4.17%	2.08%	0.00%	48	4.42
20f. Assess the global forces that influence the health of culturally diverse populations around the world	37.50% 18	39.58% 19	10.42% 5	10.42% 5	2.08%	48	4.00
20g. Apply skills and knowledge in public health setting(s) through planned and supervised experience(s) related to professional career objectives	33.33% 16	47.92% 23	16.67% 8	2.08%	0.00%	48	4.13
20h. Integrate the broad base of public health knowledge and skills acquired from coursework, practicum and other learning activities into a culminating experience (thesis, special studies project, capstone)	38.30% 18	46.81% 22	8.51% 4	4.26% 2	2.13%	47	4.15
20i. Develop the capacity for lifelong learning in public health	43.75% 21	45.83% 22	10.42% 5	0.00%	0.00%	48	4.33
20j. Apply principles of ethical conduct to public health practice	39.58% 19	41.67% 20	14.58% 7	4.17% 2	0.00%	48	4.17

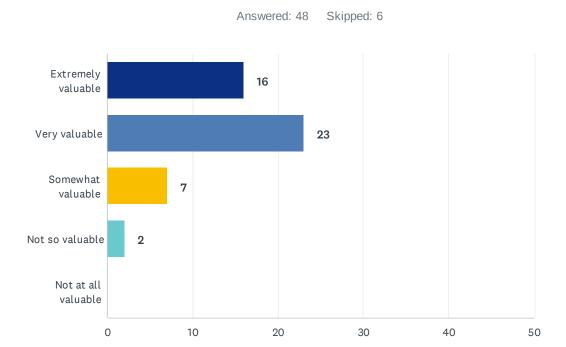
Q21 Reflecting on your experience, how important are each of the following skills for job readiness as a public health professional?

Answered: 48 Skipped: 6



	VERY IMPORTANT	MODERATELY IMPORTANT	NEUTRAL	SLIGHTLY IMPORTANT	NOT IMPORTANT	TOTAL	WEIGHTED AVERAGE
21a. Evidence-based approaches to public health	79.17% 38	12.50% 6	2.08%	2.08%	4.17% 2	48	4.60
21b. Public Health and health care systems	45.83% 22	35.42% 17	10.42% 5	4.17%	4.17%	48	4.15
21c. Planning and management to promote health	68.75% 33	18.75% 9	8.33% 4	2.08%	2.08%	48	4.50
21d. Policy in public health	39.58% 19	37.50% 18	12.50% 6	8.33% 4	2.08%	48	4.04
21e. Leadership	61.70% 29	25.53% 12	8.51% 4	0.00%	4.26% 2	47	4.40
21f. Communication	72.92% 35	14.58% 7	8.33% 4	4.17%	0.00%	48	4.56
21g. Interprofessional practice	62.50% 30	22.92% 11	8.33% 4	2.08%	4.17% 2	48	4.38
21h. Systems thinking	62.50% 30	22.92% 11	4.17%	8.33% 4	2.08%	48	4.35

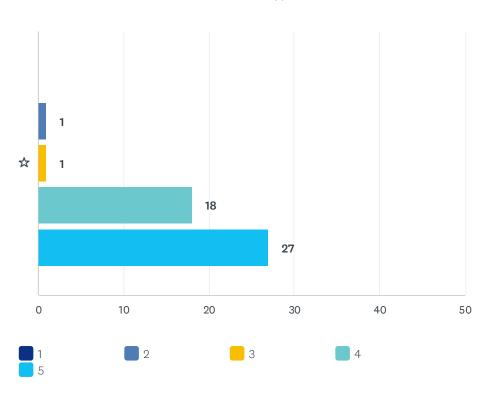
Q23 Based on your career interests and goals, how valuable is/was your RSPH MPH or MSPH degree in the job market?



ANSWER CHOICES	RESPONSES	
Extremely valuable	33.33%	16
Very valuable	47.92%	23
Somewhat valuable	14.58%	7
Not so valuable	4.17%	2
Not at all valuable	0.00%	0
TOTAL		48

Q24 How would you rate your decision to attend the RSPH?





	1	2	3	4	5	TOTAL	WEIGHTED AVERAGE	
☆	0.00%	2.13%	2.13%	38.30%	57.45%			
	0	1	1	18	27	47		4.51

Q25 How important was each of the following to your experience as a student?

Answered: 48 Skipped: 6



Very Import...

Critically Im...

Atlanta community

	CRITICALLY IMPORTANT	VERY IMPORTANT	SOMEWHAT IMPORTANT	NOT IMPORTANT	TOTAL
25a. Bond with other students	31.25% 15	39.58% 19	25.00% 12	4.17% 2	48
25b. Quality academics/classes	79.17% 38	20.83%	0.00%	0.00%	48
25c. Personal relationship with faculty	35.42% 17	37.50% 18	25.00% 12	2.08%	48
25d. Relationship with administration and staff	8.33% 4	29.17% 14	52.08% 25	10.42% 5	48
25e. Student leadership opportunities	12.77% 6	31.91% 15	36.17% 17	19.15% 9	47
25f. Skills/training for career	72.92% 35	22.92% 11	2.08%	2.08%	48
25g. Opportunity to interact with alumni	6.25%	31.25% 15	45.83% 22	16.67% 8	48
25h. Opportunity to engage with the larger	22.92%	33.33%	29.17%	14.58%	

11

16

14

7

48

Somewhat I...

Not Import...

Q26 How well did the RSPH do at providing the following experiences?

Answered: 48 Skipped: 6



Excellent

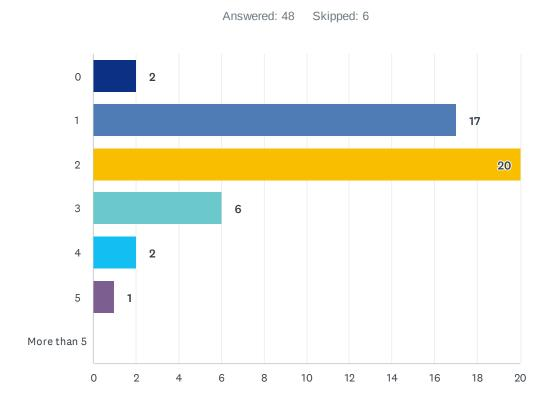
Good

	EXCELLENT	GOOD	FAIR	POOR	TOTAL
26a. Bond with other students	52.08%	37.50%	8.33%	2.08%	
	25	18	4	1	48
26b. Quality academics/classes	52.08%	41.67%	6.25%	0.00%	
	25	20	3	0	48
26c. Personal relationship with faculty	43.75%	31.25%	18.75%	6.25%	
	21	15	9	3	48
26d. Relationship with administration and staff	22.92%	35.42%	35.42%	6.25%	
	11	17	17	3	48
26e. Student leadership opportunities	20.83%	54.17%	20.83%	4.17%	
	10	26	10	2	48
26f. Skills/training for career	37.50%	43.75%	16.67%	2.08%	
	18	21	8	1	48
26g. Opportunity to interact with alumni	8.33%	43.75%	31.25%	16.67%	
	4	21	15	8	48
26h. Opportunity to engage with the larger Atlanta community	27.08%	31.25%	25.00%	16.67%	
	13	15	12	8	48

Fair

Poor

Q27 Since graduation from the RSPH, how many full-time positions have you held?



ANSWER CHOICES	RESPONSES	
0	4.17%	2
1	35.42%	17
2	41.67%	20
3	12.50%	6
4	4.17%	2
5	2.08%	1
More than 5	0.00%	0
TOTAL		48